LARGE BARRIER





PRODUCT DESCRIPTION

The new Barrier brings lightweight portability to advertising barrier display systems! Suitable for indoor use, use the Barrier as crowd control at your next trade show or event. Custom printed dye-sub fabric graphic drapes over entire aluminum frame and zips closed. Choose single-sided graphic with black or white backside or double-sided graphic.

DISPLAY DIMENSION	78" W x 35" H
GRAPHIC DIMENSIONS	81" W x 36" H

GRAPHIC MATERIAL

Stretch Fabric

GRAPHIC FINISHING

Sewn left, right, and top with a zipper at the bottom

DISPLAY CONSTRUCTION

Aluminum Frame

SHIPPING WEIGHTS & DIMENSIONS

Shipping Weight	20 lbs (frame only) 21 lbs (with graphics)
Shipping Dimensions	28" H x 12.5" W x 6" D

LARGE QUANTITY FREIGHT

Freight Shipping	40 boxes per 48" L x 40" W x 66" H skids
	800 lbs (frame only) 840 lbs (with graphics)

LARGE BARRIER






Qty 2 - Curved Tube



Qty 2 - Vertical Tube



Qty 2 - L Tube



Qty 4 - Horizontal Tube



Qty 2 - Middle Tube



Qty 2 - Wire Lock Pin

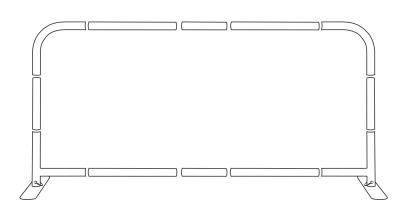


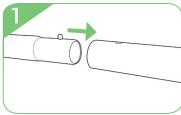
Qty 2 - Feet

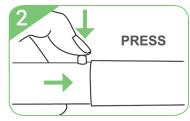
LARGE BARRIER

SET UP INSTRUCTIONS

Set Up Frame

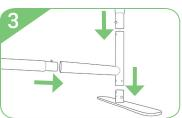


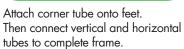


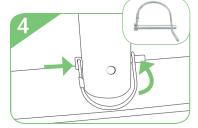


Connect numbered tubes together.

Push down on button and insert tube.

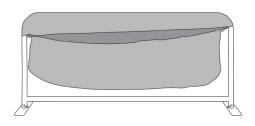






Insert wire lock pin onto the side of feet. Then pull wire loop over end of the pin to secure feet.

Install Graphic







b. Pull down graphic to cover whole frame.



c. Zip underneath the bottom support pole.